# In Out

### Line Calls and Stats for Everyone


## QUICK SETUP GUIDE OF THE LINE DEVICE



Visit the support website for additional information:

http://inout.tennis/support

## START-UP

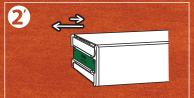


#### **IN/OUT TIP**


- It takes two to three hours to completely charge the battery.
- the net and line devices use the same battery.
- Based on the In/Out chip, the line device has a 10+ hour battery life.
- It's safe to leave the battery inside the line device.



Insert the battery at the bottom of the device.




To remove the battery, push it inwards. The clip will eject it.






For better stability, rotate the pads below the device.

## **ON COURT**

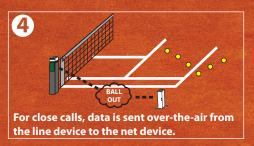




- The line devices automatically pair with the net devices.
- The line device uses two side buttons (no touchscreen).
- Try to face the devices away from the sun.
- For more stable image, device will calibrate one second after the button has been pressed.



Once the line is found, line calling starts automatically.



Center the line device with the court line.

Then, press any button to calibrate.

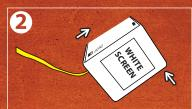


Net device confirms that the call was made by the line device.

## **FIRMWARE UPGRADE**



Connect the line device to a net device version 2.0.



Turn on the line device while pressing the opposite button.



On the net device, go to Settings->Advanced-> Line Device and follow the instructions.

#### **IN/OUT TIP**

- Make sure to put the line device in upgrade mode. You should get a white screen on the line device.
- The line device is upgraded with the same firmware date as the net device. Start screen of the line device shows the firmware date.

l

For the complete user guide, visit: http://inout.tennis/support. In case of any problem, contact us: http://inout.tennis/helpdesk.





The warranty and return policies: <u>http://inout.tennis/warranty</u>.

The privacy policy: http://inout.tennis/privacy.



HC)



The rechargeable Lithium-Ion battery must be disposed of properly. Visit <u>http://call2recycle.org</u>. In/Out has passed the CE and FC certifications. For more information: <u>http://inout.tennis</u>.